HOW TO BUILD GREEN & SMART CITES

PUEBLA, MEXICO 2016

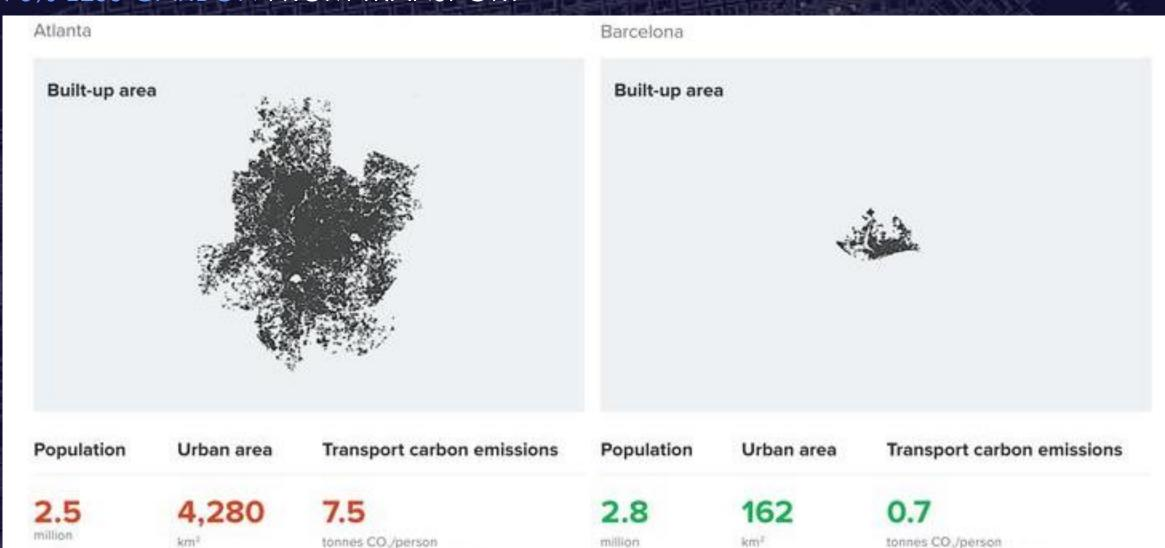
ENERGY INNOVATION



THE DIFFERENCE OF GOOD PLANNING

(public + private transport)

COMPARED TO ATLANTA, BARCELONA USES 4% OF THE LAND AREA AND EMITS 90% LESS CARBON FROM TRANSPORT

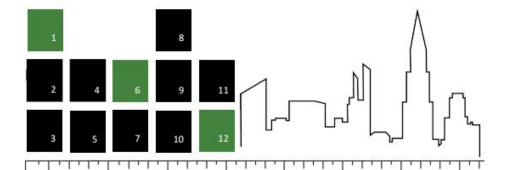


(public + private transport)

What are the minimum requirements to building a great city?

DOWNLOAD:

energyinnovation.org/greensmart



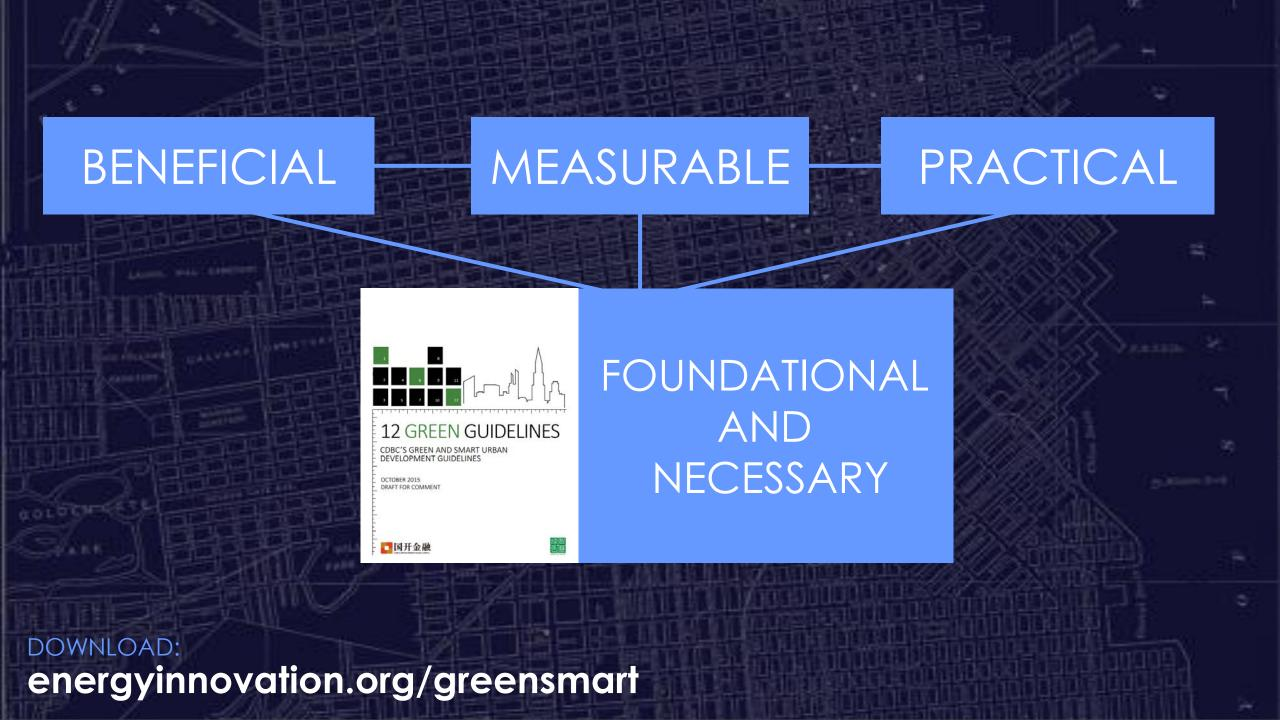
12 GREEN GUIDELINES

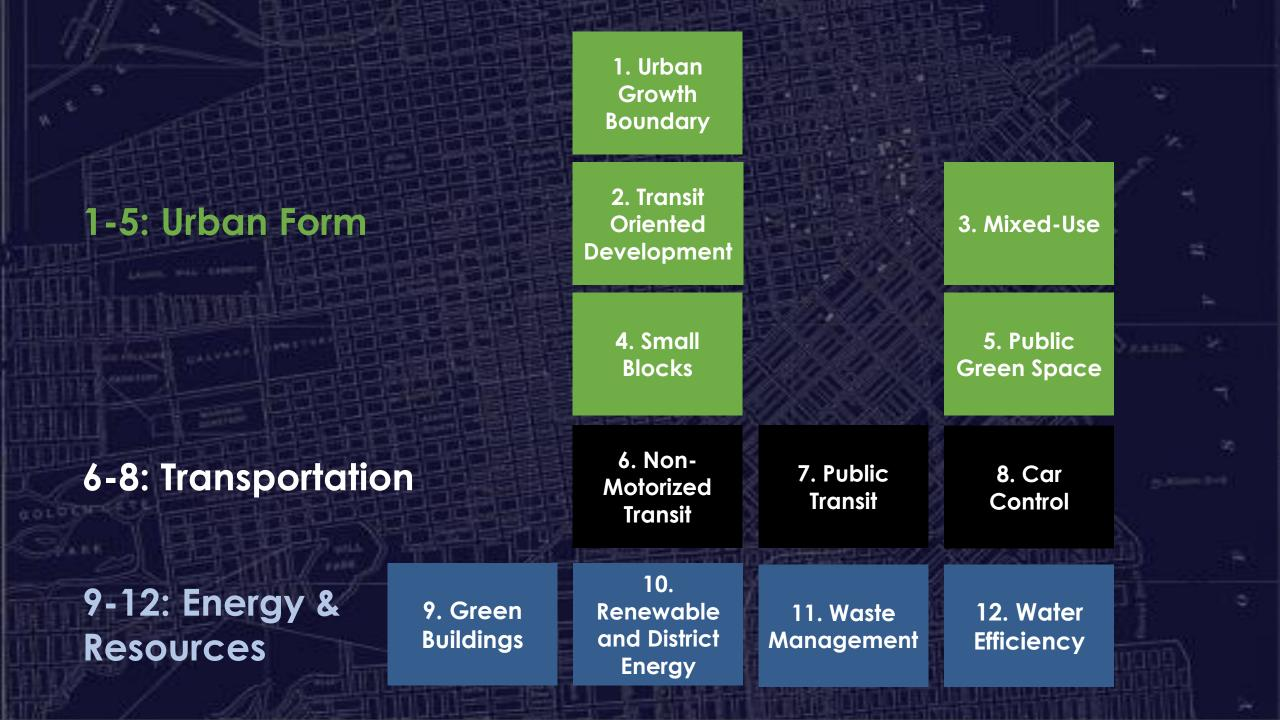
CDBC'S GREEN AND SMART URBAN DEVELOPMENT GUIDELINES

OCTOBER 2015 DRAFT FOR COMMENT









EVIDENCE FOR THE 12 GREEN GUIDELINES

HAMMARBY AND PORTLAND

- Comprehensive coverage of regulatory, financial, and technical processes that bolster the 12 Green Guidelines
- Shows economic, environmental, and social success



HAMMARBY

SJÖSTAD

AN URBAN DEVELOPMENT CASE STUDY OF HAMMARBY SJÖSTAD IN SWEDEN, STOCKHOLM

CHINA DEVELOPMENT BANK CAPITAL'S GREEN AND SMART URBAN DEVELOPMENT GUIDELINE OCTOBER 2015

DRAFT FOR COMMENT







THE PEARL DISTRICT

AN URBAN DEVELOPMENT CASE STUDY OF THE PEARL DISTRICT AND BREWERY BLOCKS IN PORTLAND, OREGON


CDBC'S GREEN AND SMART URBAN DEVELOPMENT GUIDELINES

OCTOBER 2015

DRAFT FOR COMMENT








An advanced country is not one where the poor move about in cars, rather it's where even the rich use public transportation.

- Enrique Peñalosa, Mayor of Bogotá

- 2. TOD
- 3. MIXED-USE
- 4. SMALL BLOCKS
- 5. PUBLIC GREEN SPACE
- 6. WALKING AND BIKING
- 7. PUBLIC TRANSIT
- 8. CAR CONTROL
- 9. GREEN BUILDINGS
- 10. RENEWABLE AND DISTRICT ENERGY
- 11. WASTE
- 12. WATER

SPRAWL IN MEXICO CITY







Source: http://www.fastcoexist.com/3021756/see-the-stunning-sprawl-of-mexico-citys-20-million-people-from-above#10

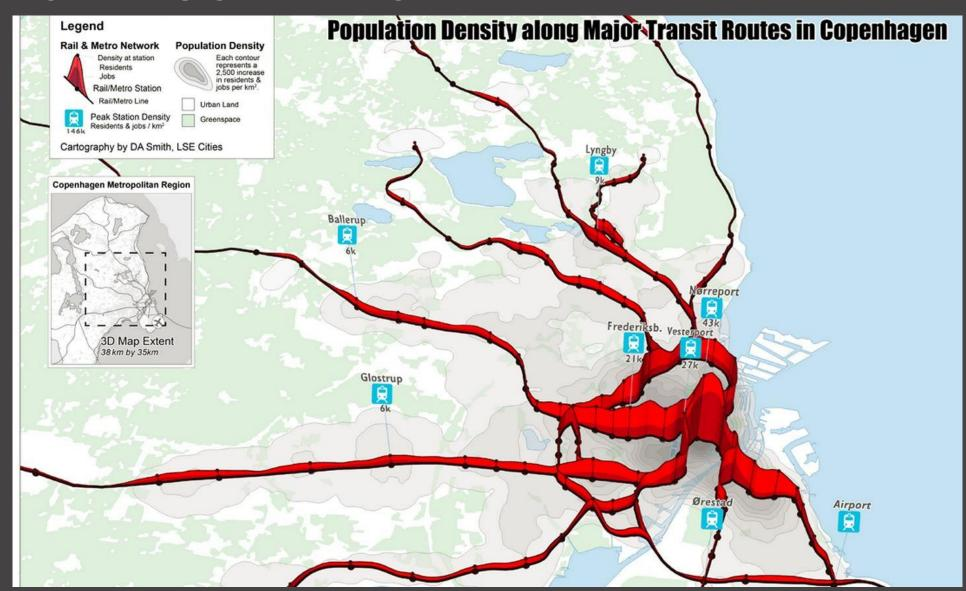
- 2. TOD
- 3. MIXED-USE
- 4. SMALL BLOCKS
- 5. PUBLIC GREEN SPACE
- 6. WALKING AND BIKING
- 7. PUBLIC TRANSIT
- 8. CAR CONTROL
- 9. GREEN BUILDINGS
- 10. RENEWABLE AND DISTRICT ENERGY
- 11. WASTE
- 12. WATER

URBAN GROWTH BOUNDARY IN PORTLAND



- ▶ 2. TOD
 - 3. MIXED-USE
 - 4. SMALL BLOCKS
 - 5. PUBLIC GREEN SPACE
 - 6. WALKING AND BIKING
 - 7. PUBLIC TRANSIT
 - 8. CAR CONTROL
 - 9. GREEN BUILDINGS
 - 10. RENEWABLE AND DISTRICT ENERGY
 - 11. WASTE
 - 12. WATER

TOD IN COPENHAGEN



2. TOD

▶ 3. MIXED-USE

4. SMALL BLOCKS

5. PUBLIC GREEN SPACE

6. WALKING AND BIKING

7. PUBLIC TRANSIT

8. CAR CONTROL

9. GREEN BUILDINGS

10. RENEWABLE AND DISTRICT ENERGY

11. WASTE

12. WATER

SINGLE-USE SUPERBLOCKS BEIJING






MIXED-USE
DISTRICT IN
PORTLAND

- 2. TOD
- 3. MIXED-USE
- ▶ 4. SMALL BLOCKS
 - 5. PUBLIC GREEN SPACE
 - 6. WALKING AND BIKING
 - 7. PUBLIC TRANSIT
 - 8. CAR CONTROL
 - 9. GREEN BUILDINGS
 - 10. RENEWABLE AND DISTRICT ENERGY
 - 11. WASTE
 - 12. WATER

BLOCK SIZES IN DIFFERENT CITIES AT SAME SCALE



- 2. TOD
- 3. MIXED-USE
- 4. SMALL BLOCKS
- ► 5. PUBLIC GREEN SPACE
 - 6. WALKING AND BIKING
 - 7. PUBLIC TRANSIT
 - 8. CAR CONTROL
 - 9. GREEN BUILDINGS
 - 10. RENEWABLE AND DISTRICT ENERGY
 - 11. WASTE
 - 12. WATER

PEDESTRIAN-FRIENDLY CHAPULTEPEC PARK



- 2. TOD
- 3. MIXED-USE
- 4. SMALL BLOCKS
- 5. PUBLIC GREEN SPACE
- ► 6. WALKING AND BIKING
 - 7. PUBLIC TRANSIT
 - 8. CAR CONTROL
 - 9. GREEN BUILDINGS
 - 10. RENEWABLE AND DISTRICT ENERGY
 - 11. WASTE
 - 12. WATER

"MUÉVETE EN BICI" ("BIKE MOVE")



- 2. TOD
- 3. MIXED-USE
- 4. SMALL BLOCKS
- 5. PUBLIC GREEN SPACE
- 6. WALKING AND BIKING
 - 7. PUBLIC TRANSIT
 - 8. CAR CONTROL
 - 9. GREEN BUILDINGS
 - 10. RENEWABLE AND DISTRICT ENERGY
 - 11. WASTE
 - 12. WATER

ECOBICI BIKE SHARING PROGRAM



- 2. TOD
- 3. MIXED-USE
- 4. SMALL BLOCKS
- 5. PUBLIC GREEN SPACE
- 6. WALKING AND BIKING
- ▶ 7. PUBLIC TRANSIT
 - 8. CAR CONTROL
 - 9. GREEN BUILDINGS
 - 10. RENEWABLE AND DISTRICT ENERGY
 - 11. WASTE
 - 12. WATER

MÉTROBUS: SERVES OVER 1 MILLION EVERY DAY



- 2. TOD
- 3. MIXED-USE
- 4. SMALL BLOCKS
- 5. PUBLIC GREEN SPACE
- 6. WALKING AND BIKING
- 7. PUBLIC TRANSIT
- ▶ 8. CAR CONTROL
 - 9. GREEN BUILDINGS
 - 10. RENEWABLE AND DISTRICT ENERGY
 - 11. WASTE
 - 12. WATER

BROADWAY AVENUE IN NEW YORK CITY







► AFTER

- 1. URBAN GROWTH BOUNDARY
- 2. TOD
- 3. MIXED-USE
- 4. SMALL BLOCKS
- 5. PUBLIC GREEN SPACE
- 6. WALKING AND BIKING
- 7. PUBLIC TRANSIT
- ▶ 8. CAR CONTROL
 - 9. GREEN BUILDINGS
 - 10. RENEWABLE AND DISTRICT ENERGY
 - 11. WASTE
 - 12. WATER

MEXICO CITY: 2ND MOST CONGESTED IN THE WORLD

Filter	City	Congestion Level	Morning peak	Evening peak
1	Istanbul	58%	76%	109%
2	Mexico City	55%	93%	89%
3	Rio de Janeiro	51%	72%	81%
4	Moscow	50%	77%	103%

Source: http://www.tomtom.com/en_gb/trafficindex/#/

- 1. URBAN GROWTH BOUNDARY
- 2. TOD
- 3. MIXED-USE
- 4. SMALL BLOCKS
- 5. PUBLIC GREEN SPACE
- 6. WALKING AND BIKING
- 7. PUBLIC TRANSIT
- 8. CAR CONTROL
- 9. GREEN BUILDINGS
 - 10. RENEWABLE AND DISTRICT ENERGY
 - 11. WASTE
 - 12. WATER

SEATTLE'S BULLITT CENTER



- 2. TOD
- 3. MIXED-USE
- 4. SMALL BLOCKS
- 5. PUBLIC GREEN SPACE
- 6. WALKING AND BIKING
- 7. PUBLIC TRANSIT
- 8. CAR CONTROL
- 9. GREEN BUILDINGS
- ► 10. RENEWABLE AND DISTRICT ENERGY
 - 11. WASTE
 - 12. WATER

SOLAR PANELS: VAUBAN, GERMANY



- 2. TOD
- 3. MIXED-USE
- 4. SMALL BLOCKS
- 5. PUBLIC GREEN SPACE
- 6. WALKING AND BIKING
- 7. PUBLIC TRANSIT
- 8. CAR CONTROL
- 9. GREEN BUILDINGS
- 10. RENEWABLE AND DISTRICT ENERGY
- **▶ 11. WASTE** 12. WATER

WASTE MANAGEMENT: SAN FRANCISCO

- As of 2010, 77% of waste is re-directed away from landfill through PPP with Recology
- Number of corporations using the service increased by 50%, residences increased by 300%



- 1. URBAN GROWTH BOUNDARY
- 2. TOD
- 3. MIXED-USE
- 4. SMALL BLOCKS
- 5. PUBLIC GREEN SPACE
- 6. WALKING AND BIKING
- 7. PUBLIC TRANSIT
- 8. CAR CONTROL
- 9. GREEN BUILDINGS
- 10. RENEWABLE AND DISTRICT ENERGY
- 11. WASTE
- ▶ 12. WATER

EFFICIENT TARGETING IN WATER

